
# Highmark Health 2019 Year-End Financial Review

I IIGHMARK.
HEALTII

# In 2019, Highmark Health continued to deliver REMARKABLE results...

## ...fueling a commitment to innovation and investment in the communities we serve

Continued Growth and Scale





LIVES UNDER CONTRACT



**1**3%

YoY INPATIENT & OUTPATIENT ACTIVITY\*






**New Neighborhood Hospitals** 



Strong Financial Results





\$241m <sub>1.3%</sub>

OPERATING MARGIN



\$843m 4.7%

EXCESS REVENUE OVER EXPENSES

Strong Balance Sheet





\$9.1b

CASH & INVESTMENTS

#### **Disruptive Partnerships**







# Highmark Health is one of the largest and most diverse health organizations in the country

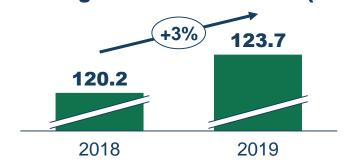
Highmark continues to be the largest health insurer in western PA, PA, WV and DE...

Business Line	Lives under Contract
Core Health Plan & Bluecard	5.6m
UCD / HMIG / Other Ancillary	17.3m
HM Health Solutions	5.3m
Total	~28m

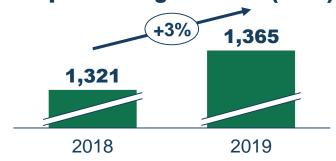
... and has a broad national reach with more than 28 million lives under contract

Allegheny Health Network continues its growth and expansion...

#### **Discharges and Observations (000s)**



#### **Outpatient Registrations (000s)**



... as more people choose AHN as their provider of choice


### **Highmark Health Plan**





Strong Operating Performance ...Largest Health Insurer in 3 States

- ❖ 5.6 million core members across all markets
- Commercial market share leader in all core markets and 97% commercial retention rate
- Strong growth in High Performing Network Products such as Community Blue
- Continuing to pass savings on to our members through smaller premium increases – or even decreases in the ACA market



### **Allegheny Health Network**





# 11 consecutive quarters of positive earnings

- \$44m\* operating income, an improvement of\$5m over 2019
- \$3.6b operating revenues, YOY increase of almost \$300m or nearly 9%
- ❖ Inpatient Discharges + Observations ↑3%,
   Outpatient Registrations ↑ 3%, Physician Visits
   ↑ 10% vs. 2018

<sup>\*</sup>Operating income does not reflect new pension accounting guidance

#### **Allegheny Health Network**



#### Significant investment to increase access points across AHN's footprint



Affiliation with

Grove City

Medical Center









Ongoing construction of state of the art **Wexford Hospital** 



Opening of **Hempfield Neighborhood Hospital and** 3 additional
neighborhood sites opening in 2020











Opening of **5 Cancer Centers** & a **state-of-the-art academic center** coming in 2020

#### **Affiliated Businesses**



Affiliated Businesses contributed over \$170M of Combined Operating Earnings

## UNITED CONCORDIA® DENTAL

- ❖ \$116m Operating
  gain and ~7% margin
- 6<sup>th</sup> largest US dental company with more than
   \$1.5b in revenues
- Licensed in every state, DC, and PR with 9m members

### INSURANCE GROUP

- Operating gain of\$63m and 9% margin
- Net revenues of \$720m up \$14M over 2018
- Licensed in every state and DC

### Visionworks

- Operating gainimprovement of\$13m vs. 2018
- Sold remaining stake to VSP with net Cash Proceeds of \$595m



- Operating gain ~\$4m
   while making significant
   investment in
   platform capabilities
- Technology related revenues of ~\$1b
- Platform membership grew to over 10.5m across numerous Blues plans

United Concordia includes Blue Branded Dental and Visionworks includes Blue Branded Vision results, HM Health Solutions platform membership includes Highmark Health Plan